

## National Benchmarking Survey for Patient Educators and Programs

Comprehensive Report for Members

#### **Key Takeaways**

- The survey response rate had a 114% increase over the prior survey. It was also more inclusive of various healthcare providers.
- Efforts toward system-wide practice standardization projects to improve patient experience, satisfaction, safety, and staff resources were emphasized.
- Efforts towards departmental collaboration to address continuity in patient education and documentation for English and non-English speaking patients are needed.

#### Recommendations

- Continue advocacy efforts for non-English speaking patients to receive equitable care, including the development of multilingual resources and ensuring that discharge instructions are provided in the patient's preferred language.
- Involve patients and families in the review process of custom materials to ensure that the content meets their needs and preferences.
- Collaborate with organizational departments to improve care plans, clinical skills resources, and staff training.
- Monitor and evaluate the impact of implemented changes on patient outcomes, staff satisfaction, and organizational efficiency.

## Methodology

SURVEY CREATION AND DISTRIBUTION

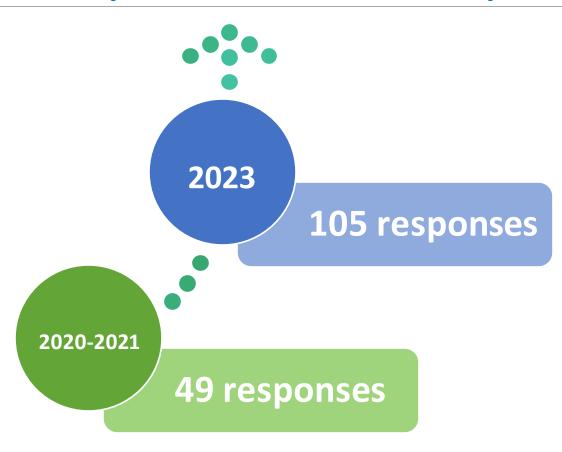
#### Purpose

Collect and tabulate information regarding nationwide patient education processes and provide the results so organizations can make comparisons.

#### **Survey Distribution**

- One goal of the 2023 National Benchmarking survey was to increase the number of responses and be more inclusive of types of healthcare providers
- The survey was shared from late April through early June 2023 via:
  - HCEA listserv
  - HCEA member exclusive email
  - Link on HCEA public facing website
  - HCEA LinkedIn page
  - Vendors were asked to share directly with clients
  - Association of Women's Health, Obstetric and Neonatal Nurses (AWHONN) listserv

#### Survey Responses Comparison



## Your organization

SURVEY SECTION 1

## Question: What is the name of your organization?

- 82 unique organization names were reported
- Multiple responses were submitted from the following organizations:
  - Bryan Health
  - Children's Healthcare of Atlanta
  - Christiana Care
  - Froedtert/Froedtert Health
  - Mayo Clinic
  - Michigan Medicine
  - Penn Medicine/Pennsylvania Hospital
  - Seattle Children's/Seattle Children's Hospital
- 14 respondents reported no organization name

## Question: What is the name of your organization?

- Bay Pines VA Healthcare System
- Bryan Health
- CareSource
- Children's Hospital of Los Angeles
- Children's Health
- Children's Healthcare of Atlanta
- Children's Hospital of Philadelphia
- Christiana Care
- Cook Children's Health Care System
- Doylestown Health
- Duke University Hospital Duke Cancer Institute
- Evergreen Nephrology

- Froedtert
- Froedtert Health
- Genesis Health System
- Greenfield Health Systems
- Habersham Medical Center
- Hartford HealthCare
- Health Connect of South Dakota
- Health Sciences & Human Services Library, University of Maryland, Baltimore
- Healthwise
- Indiana Health Service
- Indiana Hemophilia and Thrombosis Center

- Inova Health Care System
- Intermountain Healthcare
- Johns Hopkins Health System
- Kingston Health Sciences Centre
- Kootenai Health
- Lehigh Valley Health Network
- Loma Linda University health
- M Health Fairview
- Mayo Clinic
- MD Anderson
- Michigan Medicine
- Michigan Medicine University of Michigan Health

- Mobridge Regional Hospital
- Monument Health
- Moi Teaching and Referral Hospital
- National Marrow Donor Program/Be The Match
- Nationwide Children's Hospital
- NC Basnight Cancer Hospital
- NE Methodist Health System
- Niger Delta University Teaching Hospital Bayelsa State
- Northside Hospital
- Northwestern Medicine
- NYU Langone Health

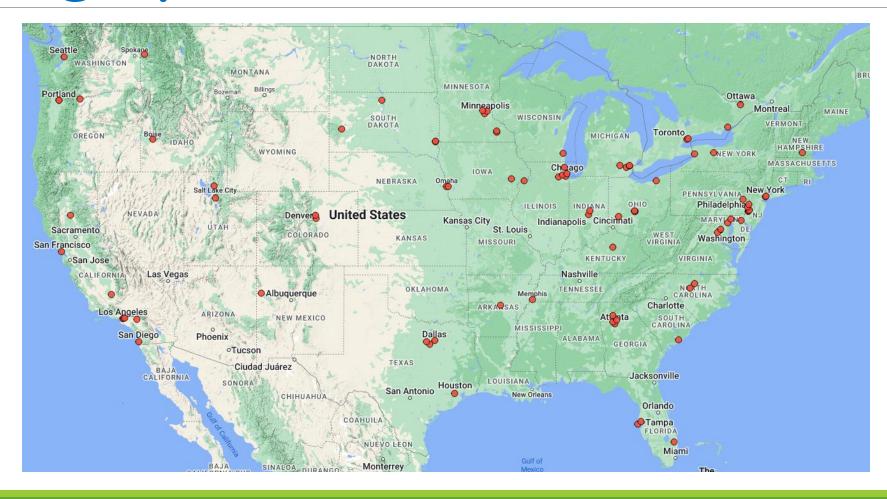
## Question: What is the name of your organization?

- OhioHealth
- Olmsted Medical Center Rochester, MN
- Penn Medicine
- Pennsylvania Hospital
- Phoenix Childrens
- Public Health Services, Kern County, CA
- Reading Hospital
- Riley Hospital for Children at IU Health
- Roswell Park Comprehensive Cancer Center
- Rush Copley Medical Center
- Rush University Medical Center
- Sanford Health

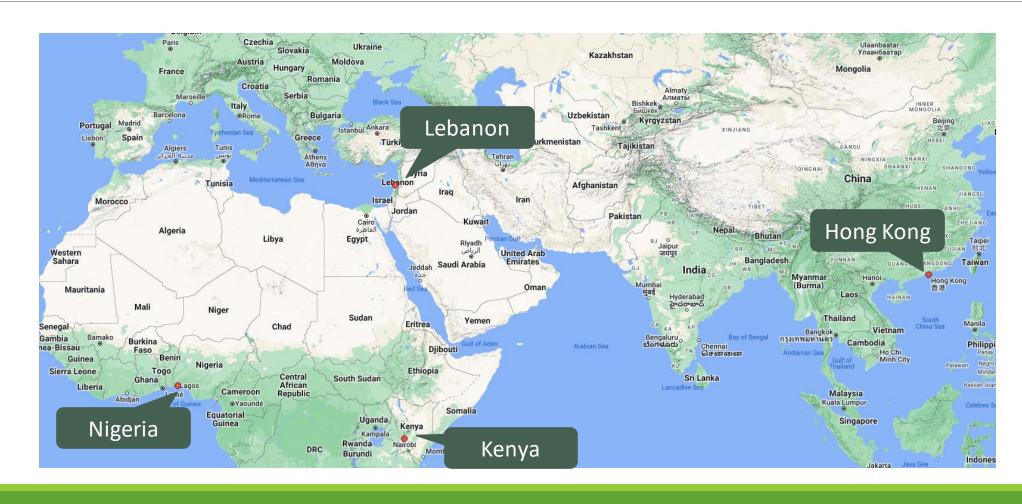
- San Francisco VA Healthcare System Veterans Health Education & Information Programs
- Scarborough Health Network
- Scottish Rite for Children Family Resource Center
- Seattle Children's
- Seattle Children's Hospital
- St. Joseph
- St. Jude Children's Research Hospital
- The Ohio State University Wexner Medical Center
- The Ottawa Hospital
- UAMS Center for Health Literacy
- UC San Diego Health

- UCLA Health
- UK HealthCare
- University Health Network
- University Hospitals Seidman Cancer Center
- University of Iowa Hospitals and Clinics
- University of Maryland Medical Center
- University of Utah Health
- Walter Reed National Military Medical Center

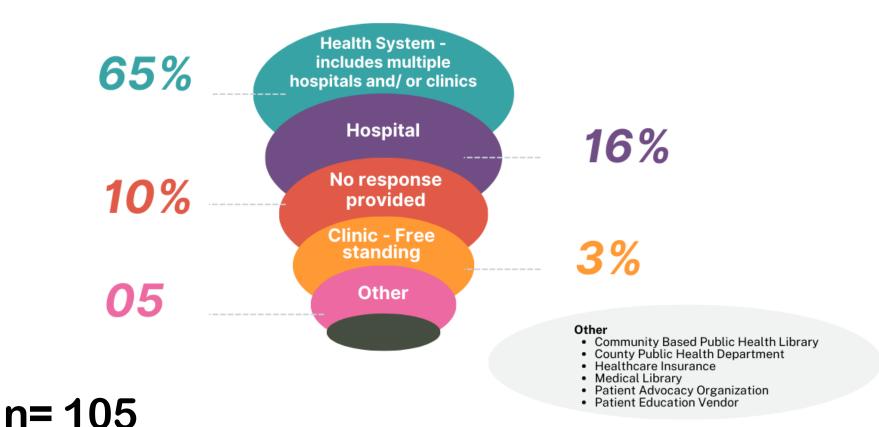
#### **Geographic Locations**



#### **Geographic Locations**



## Question: Which best describes your organization?



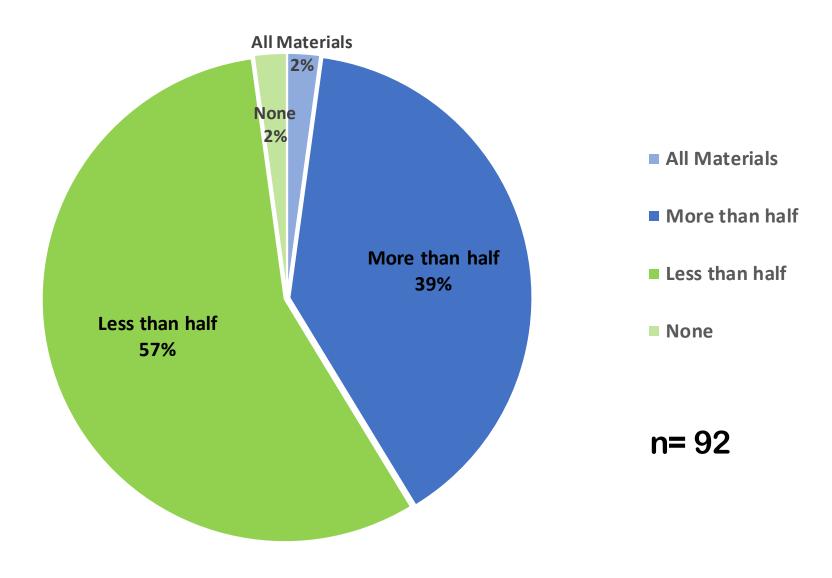
## Patient Education Materials Used

SURVEY SECTION 2

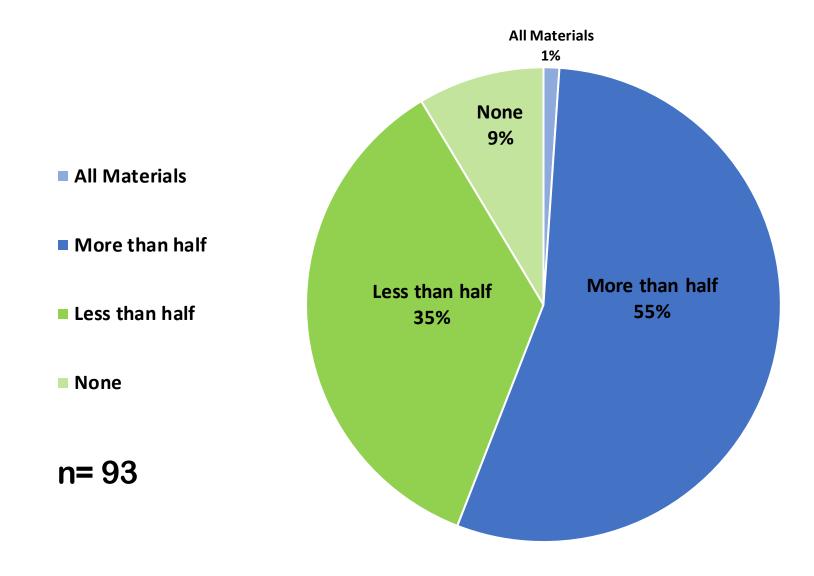
#### Question

Organizations get their patient education content from a combination of sources. For each source, please choose the answer that best describes how much that source contributes to your overall patient education collection.

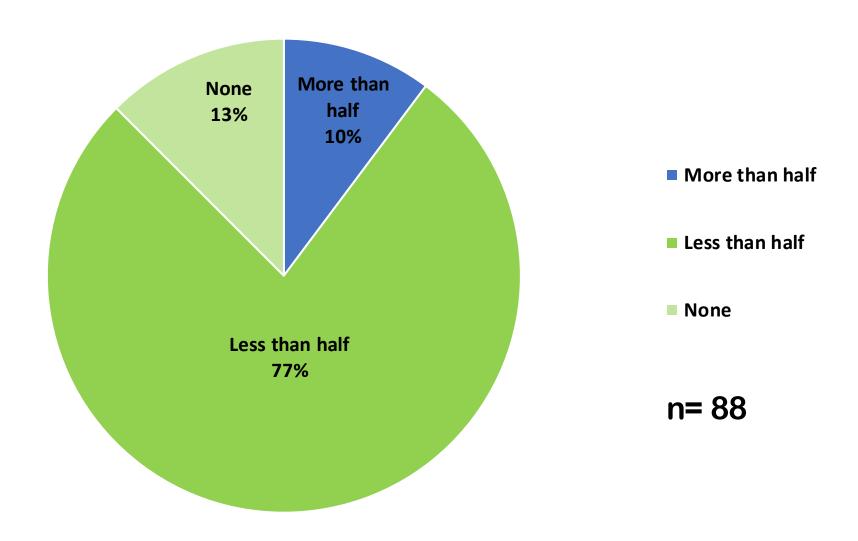
#### **Organization-Authored (Custom) Materials**



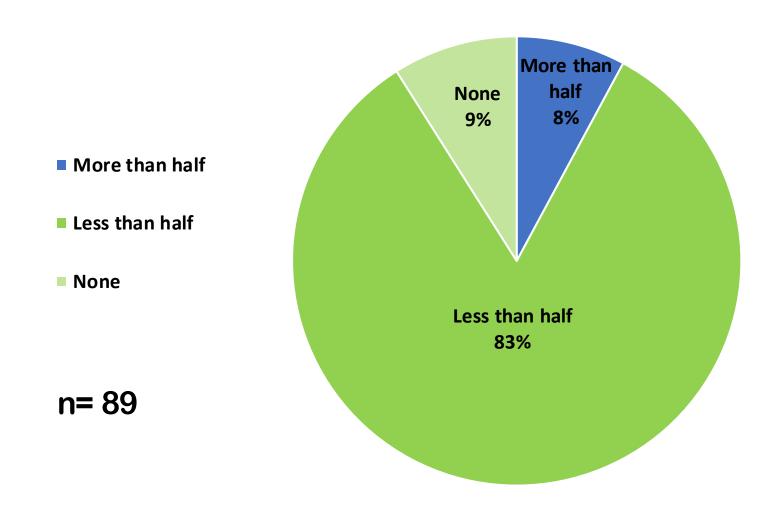
#### **Vended (Purchased) Materials**



#### **Government Issued Materials**



#### **Professional Organization Materials**



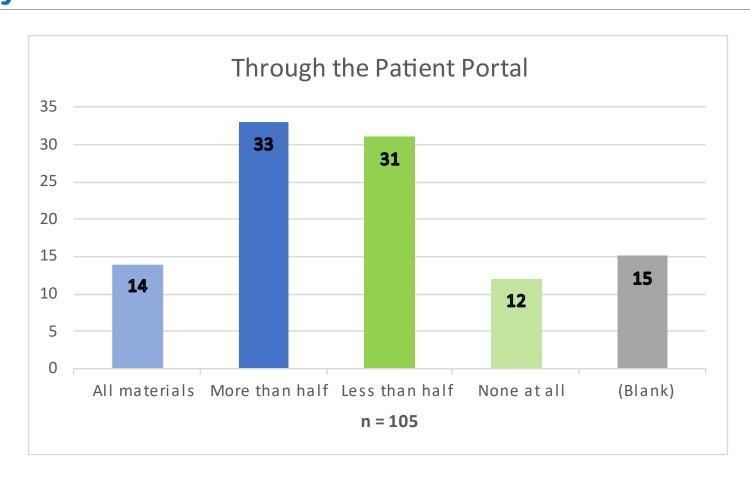
**Question:** Where do you store your patient education materials? Choose all that apply.



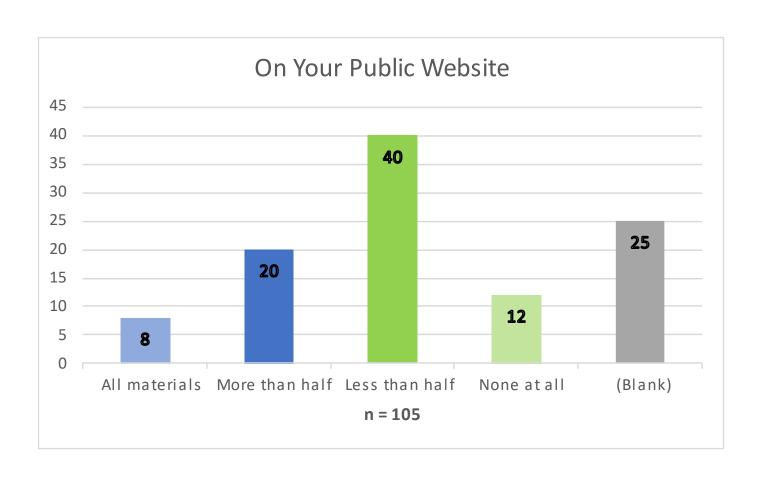
- housed on vendor's cloud server
- · Data base through our print portal
- · Different library within Cerner EMR
- EHR
- Intranet
- · Electronic Health Record
- EMR
- EPIC

- order from print vendor
- Internal learning content management platform
- · Krames website
- Patient Portal
- Third party vendor resource
- Vendor database

## Question: Please choose the answer that describes how much your overall collection is available to patients in these areas. How many materials are available in these locations?



## Question: Please choose the answer that describes how much your overall collection is available to patients in these areas, How many materials are available in these locations?

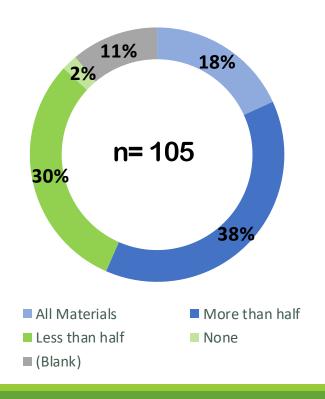


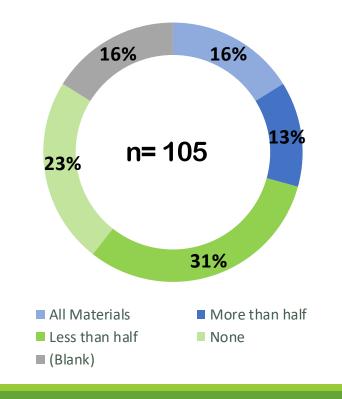
## Question: The next question asks about availability of materials in alternative formats. How many of your patient education materials are available in this format?

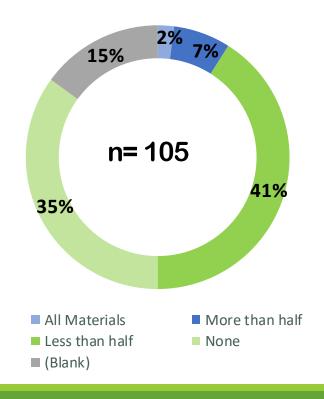
Patient whose primary language is the second most common language in your area

Patients who are deaf or hard of hearing

Patients who are blind or visually challenged



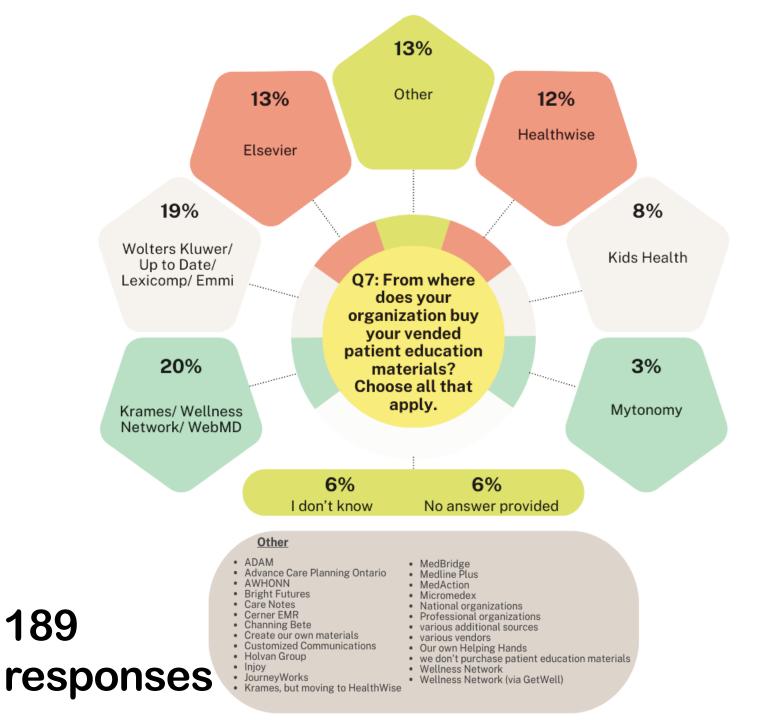




### Vended Materials

SURVEY SECTION 3

**Question: From** where does your organization buy your vended patient education materials? Choose all that apply.



# Question: How many of your vended materials are integrated into your electronic medical records?

If your materials are "integrated", staff can do one or more of these:

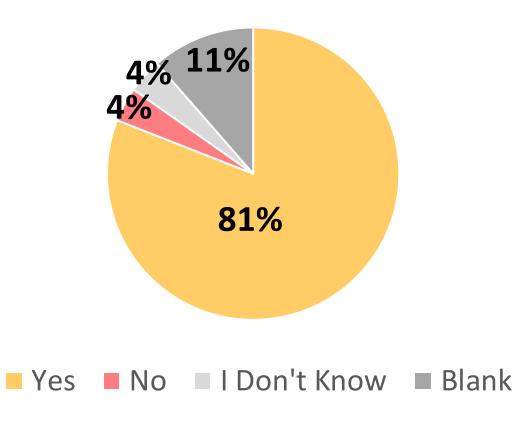
- Search for materials
- Click to add them to the after-visit summary
- Click to document that a patient was provided the material

Amount	Count	Percentage of answers
Most or all	50	48%
Some, but fewer than half	21	20%
None	12	11%
I don't know	9	9%
Blank	13	12%
Total	105	

### **Custom Materials**

SURVEY SECTION 4

## Question: Does your organization have or use custom materials?



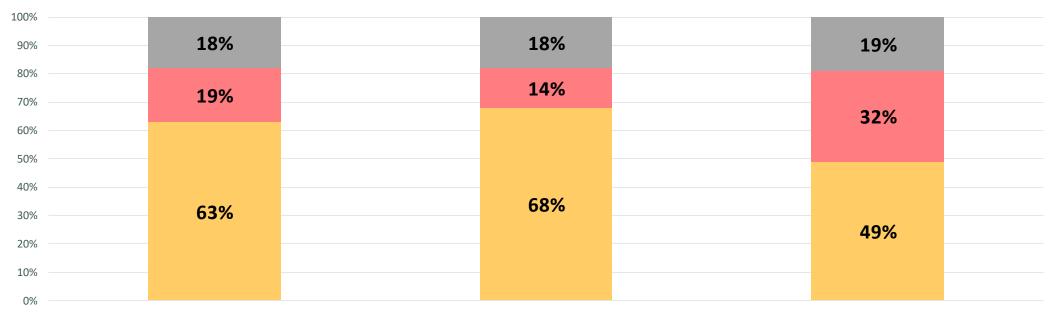
## Question: How many of your custom materials are integrated in your EMR?

If your materials are "integrated", staff can do one or more these:

- Search for materials
- Click to add them to the after-visit summary
- Click to document that a patient was provided the material

Amount	Count	Percentage of answers
Most or all	43	41%
Some, but fewer than half	21	20%
None	17	16%
I don't know	7	9%
Blank	17	16%
Total	105	

## Question: Please choose "yes" or "no" to note whether your organization has a policy to address each item below regarding your custom materials. Does your organization have a written policy that requires:



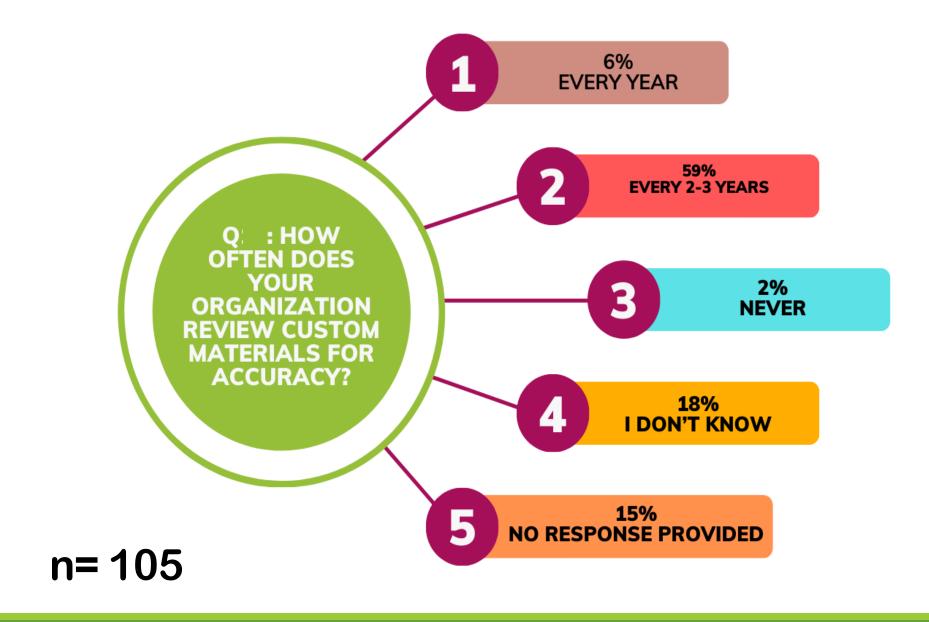
A: A specific frequency of review of custom B: Formal assessment of custom materials materials to ensure accuracy.

to ensure adherence to plain language writing practices.

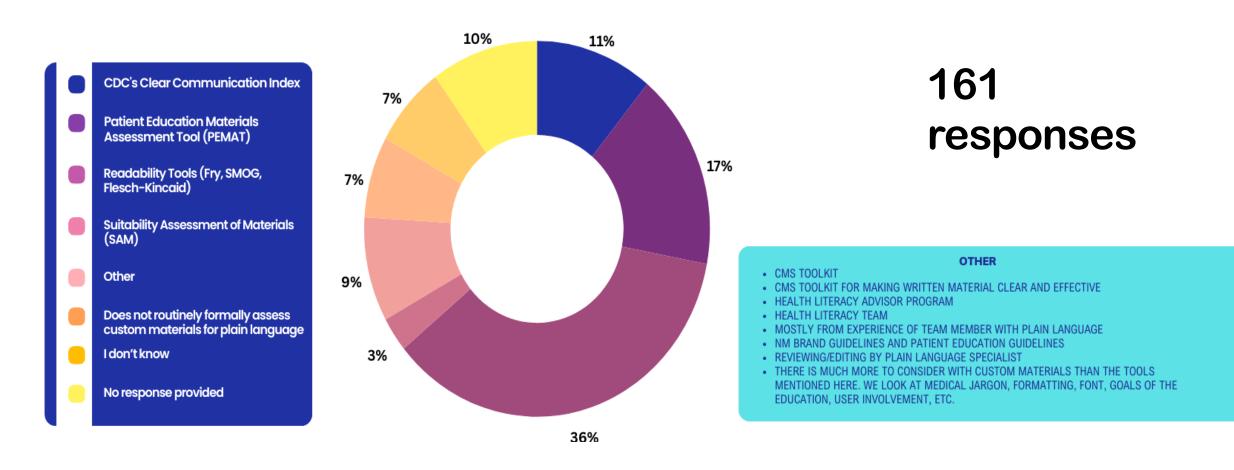
C: Training for specific staff who will contribute to development or maintenance of custom materials.

n = 105

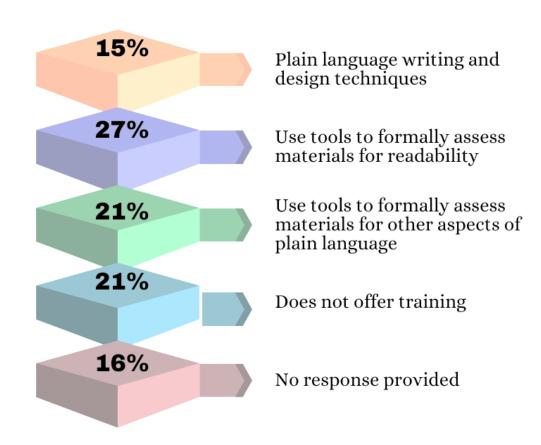
Yes ■ No ■ (Blank)



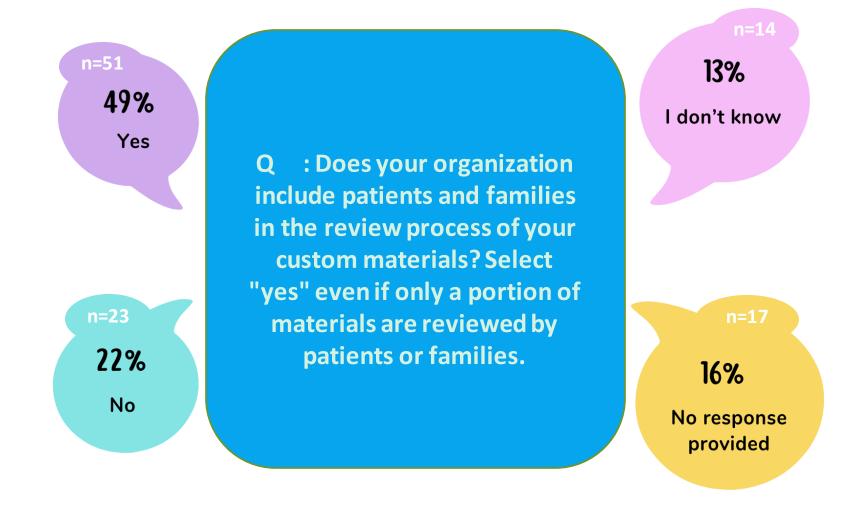
## Question: Which tools does your organization use to formally assess custom materials? Choose all that apply.



## Question: What type of training does your organization offer to staff who develop or approve custom materials? Choose all that apply.



132 responses



n = 105

: How does Staff and selected 22% patients or families are your organization asked to review them They are members of a select patients or 36% formal Patient and Family **Advisory Council** families to review Other 7% custom materials? I don't know 14% Choose all that No response provided apply. 20%

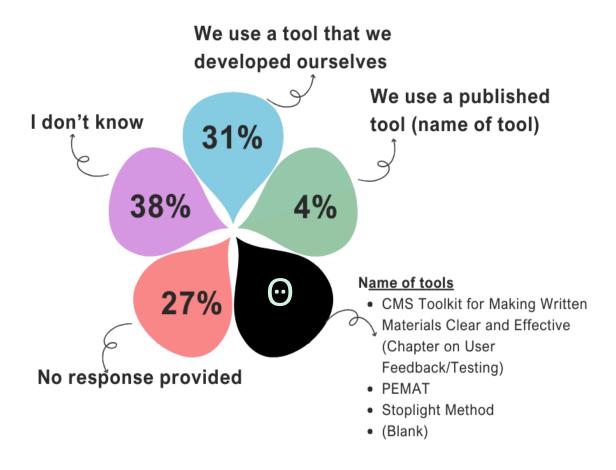
135 responses

#### OTHER

- ANY PATIENT FAMILY CAN VOLUNTEER DO OR THE PFE CONTENT REVIEW

  BOARD
- · DIALYSIS PEER MENTOR PROGRAM
- EXTERNAL RESEARCH
- FOR RESEARCH PURPOSES, PATIENTS AND FAMILIES ARE SELECTED FROM A CLINICAL PRACTICE AREA
- · RANDOM AND CONVENIENCE SAMPLING
- SURVEYS
- · WE JUST CHOOSE THEM
- WORKING ON ESTABLISHING PFAC

## Q: What tools does your organization use to get patient and family feedback on custom materials?



106 responses

# Organizational Priorities

SURVEY SECTION 5

Question: In our field, we often need to advocate with organizational leaders to secure needed resources with patient education and health literacy efforts.

If you have successfully done this, please share your story, including the type of leader you were engaging with, the organizational or healthcare priorities that resonated most with the leaders (e.g. patient experience or cost), and any other lessons learned.

This was an open-ended question. A selection of (de-identified) responses follow.

#### Responses

I recently advocated for our non-English speaking patients to ensure that they were able to have the same discharge instructions as our English speaking patients. I worked with my manager, the head of IT for the health system, and someone from Cerner Oracle to build the templates.

In recent years, our organization had received multiple citations, across multiple locations, for insufficient patient education and/or documentation thereof. I collaborated with our Professional Nursing Practice department, who were also concerned about citations related to care plans and clinical skills resources for staff training and reference. Together, we decided to use a vendor that provides solutions for each of these areas and proposed this as a system-wide practice standardization project. We emphasized that this standardization would support patient experience, patient satisfaction, patient safety, meet regulatory requirements, avoid future citations, and support staff satisfaction by providing the quality resources they need to provide excellent care. With the support of one location's VP of Hospital Operations, we sought and received the support of each location's Chief Nursing Officer. While the implementation of the project was a substantial expense, we showed the cost avoidance that would be achieved with streamlining patient education vendors and avoiding regulatory citations, as well as the long-term annual fees being almost the same as what we were already spending on less effective workflows.

#### Responses

We have an advisory board for our health literacy and patient education initiatives. The chief medical officer, along with other senior leaders are represented on this board. They are a high-level board, but what we are missing is a health literacy boots on the ground board/workgroup. We have a review team that helps to review written materials, but we are still looking for a workgroup that has representation from those who are working every day with patients.

We were successful in doubling the size of our team (going from 0.8 FTE to 2.0 FTE) in late 2021. Our team reports through the Nursing/CNO structure. Advocacy was primarily related to shear quantity of work: the health system had dramatically expanded in the 10+ years since the Patient Ed. Department was created, so we had a strong case. We had hoped for 3.0 FTE (net increase of 2 positions), but only one was approved. Unfortunately we have since entered a freeze on new positions not directly related to patient care.

#### Responses

Quality and cost resonates with leaders. I showed them how consistent education across the continuum of care improves quality outcomes (by showing examples of actual poor quality from inconsistent content) and reduces costs by selecting one primary vendor to provide content (supplemented with custom when justified). Partnering with quality, IT and clinical leaders is key to success. We formed a leadership team to drive our improvements (called Patient Education Governance Council).

Our leaders responded well to the integration of universal health literacy precautions when presented with data about the prevalence of limited health literacy and its impact on health outcomes. Also, patient stories helped to solidify why our current practices are insufficient to address the issue of LHL.

### About You

SURVEY SECTION 6

#### Question: What is your job title?



#### Question: What is your job title?

- Title commonalities Leadership
  - Coordinator is in 7 job titles
  - Director is in 13 job titles
  - Manager is in 13 job titles
- Title commonalities Professions
  - Librarian is in 2 job titles
  - Nurse is in 8 job titles
- Title commonalities Words
  - Education is in 23 job titles
  - Patient is in 27 job titles

## Question: What is the name of your department within the organization?

- There were a few shared department names across organizations\*
  - Patient Education 11
  - Patient and Family Education 4
  - Health Education & Content Services 3
  - OB 3
  - Patient Education and Health Literacy
     Program 3
  - Education 2
  - Institute for Learning Leadership and Development – 2
  - Patient Safety

- Other department commonalities
  - Health Literacy is in the title of 3 departments
  - Clinical is in the title of 4 departments
  - Library is in the title of 5 departments
  - Nursing is in the title of 7 departments
  - Patient is in the title of 19 departments
  - Education is in the title of 19 departments

n = 105

<sup>\*</sup> See question 1 for organizations with multiple responses

#### Question: Are you responsible for the oversight of patient education resources in your organization and/or processes within your organization?



64%

Yes

**17%** 


No Someone else has that responsibility



2%

No

No one in our organization has that responsibility



**17%** 

No response provided

n = 105

#### **Next Steps**

- Develop strategies to address specific priorities identified by the respondents.
- Monitor and evaluate the impact of implemented changes on patient outcomes and satisfaction.

#### Graphics Acknowledgement

Thank you to Victoria Reyes, Senior Applications Manager at Children's National Hospital, for her time and expertise in helping design graphic representations of the survey data.

#### Survey Work Group

- Suzanne McWilliams, DNP, RN, Northern Arizona University
- Heather Todd, MSN, RNC-MNN, RUSH University Medical Center
- Alison Caballero, MPH, CHES, UAMS, Center for Health Literacy
- Michele Mason-Coles, MLS, Darnall Medical Library, Walter Reed National Military Medical Center
- Margaret Sturdivant, MSN, Duke University Health System